



\$430,635,861

\$17,685,821

COUNTY/CITY GOVERNMENT DISTRIBUTIONS

\$80,345,396

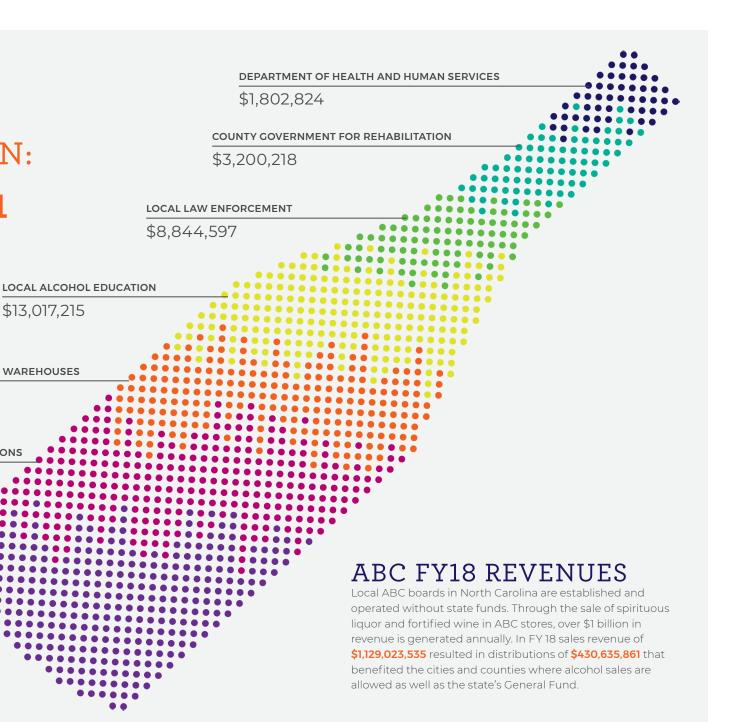
NCGA GENERAL FUND

\$323,425,611

2.

\$13,017,215

NC ABC COMMISSION AND WAREHOUSES



RECURRING REVENUE DISTRIBUTION



# TABLE OF CONTENTS

RECURRING REVENUE DISTRIBUTION	
LETTER FROM THE CHAIRMAN	4
INDUSTRY DATA	(
CHAIRMAN VISITS LOCAL BOARDS	
OPERATIONAL EXCELLENCE	
LOCAL ABC BOARD RESULTS	. 13
SPIRITUOUS LIQUOR REVENUE	.20
ABC BY THE NUMBERS (TEAR OUT)	.2'

Photo Credits: Katy Warner, NCDOT; Robert Willett, News & Oberserver; Alan Campbell, Rocky Mount Telegram



From Left: Department of Public Safety Secretary Erik Hooks, ABC Commission Chairman Zander Guy, DPS General Counsel Jane Gilchrest, NC Highway Patrol Commander Col. Glenn McNeill, and Director of Intergovernmental Affairs Jordan Whichard

# LETTER FROM THE CHAIRMAN

### A. D. "Zander Guy", II

Commissioner NormanMitchell and I are very proud of the **positive results** that our team has achieved this year and we invite you to review the operations of the NC ABC Commission as outlined in this report. During the 2018 fiscal year, Commission staff worked with the Office of the State Auditor to provide information related to a performance audit of the agency. The audit was released in August 2018

State Auditor

State Treasurer

and I accepted the findings and renewed this agency's commitment to efficient, effective operations. We are committed to **achieving excellence** in providing the uniform control over the sale, purchase, transportation, manufacture, consumption, and possession of alcoholic beverages in our state and welcome the opportunity to share some of the highlights of our work with you here:

#### STIMULATING THE STATE ECONOMY

The fiscal year 2018 marks the NC ABC Commission's 3<sup>rd</sup> consecutive record-setting year for **ten-digit sales**, where retail sales surged to **5%** and sales to restaurants and other businesses with mixed beverage permits increased **8%** over the prior year. This **billion dollar ABC revenue** resulted in an all-time high of **\$323 million** being **transferred into the General Fund** for use by the North Carolina General Assembly. Funding allocations for the following state services all come from the General Fund:

Administration Department
Agriculture Department
Appalachian State University
Board of Elections
Commerce Department
Community Colleges
East Carolina University
Economic Development
Education Department
Elizabeth City State University
Environment and Natural
Resources Department
Environmental Quality
Fayetteville State University

General Assembly
Governor's Office
Governor-Special Projects
Health and Human Services Department
Housing Finance Agency
Information Technology
Insurance Department
Judicial System
Justice Department
Labor Department
Lieutenant Governor
Military and Veterans Affairs
Natural and Cultural Resources
NCSU - Academic Affairs

NCSU - Agricultural Extension Service
NCSU - Agricultural Research
NC A&T University
NC Central University
NC School of Science & Mathematics
Office of Administrative Hearings
Office of State Budget
Office of the State Controller
Public Instruction Department
Public Safety Department
Retirement and Employee Benefits
Revenue Department
Roanoke Island Commission

UNC - General Administration
UNC at Asheville
UNC at Charlotte
UNC at Greensboro
UNC at Pembroke
UNC at Wilmington
UNC School of the Arts
Western Carolina University
Wildlife Resources
Winston-Salem State University

UNC - Chapel Hill Academic Affairs

UNC - Chapel Hill Health Affairs

The ABC system is entirely self-funded. Operations of the ABC warehouse complex, the ABC stores, and the ABC Commission itself all are funded from the sale of bottles of liquor, not from the General Fund.

Secretary of State

LETTER FROM THE CHAIRMAN


#### SUPPORTING LOCAL COMMUNITIES

This record-setting amount of ABC revenue also makes a **meaningful difference** to communities large and small all across our state. As a matter of public policy, local governments are charged with protecting the general welfare of their residents. Revenue from ABC store sales helps them with this charge. In FY18 **\$25 million** went to local alcohol law enforcement and local alcohol prevention/treatment/recovery programs. Additionally, local ABC boards, which are appointed by their own municipal council or county commission, regularly sponsor impactful public service projects in their communities. In FY18 the ABC system also distributed **\$80 million** directly to city and county governments. Those local governing bodies use that money to pay for basic municipal and county services. Furthermore, it **gives local governments the flexibility** to embark on projects that better their communities in ways that best reflect their own local needs and cultural values.

#### **GIVING THANKS**

I often say that life is all about relationships.

In any relationship, expressing gratitude is a welcomed sign of respect. Therefore, I want to thank our approximately **50** ABC Commission employees who **deliver great customer service**, with a great attitude, consistently achieving great results. Additionally, I want to thank Commissioner Norman Mitchell for his support and I would like to acknowledge the contributions of Commissioner Mike Herring who stepped down from his position in August after two and a half years of service. I also want to thank our **168** ABC Boards that work effectively at the local level to efficiently operate **433** outstanding retail ABC stores. And I want to thank LB&B Associates for their comprehensive warehouse operations. Operationally, the ABC Commission falls under the umbrella of the Department of Public Safety and I want to thank Secretary Erik Hooks and his team for their support. And certainly I want to recognize the hundreds of ABC Contracted Law Enforcement agents and the **109** Alcohol Law Enforcement officers who work in the Department of Public Safety for their diligence in enforcing the ABC laws and regulations. I also want to thank Governor Roy Cooper for his leadership. And finally, I want to **thank you** for taking the time to learn about how our ABC system works by reading this 2018 annual report.



#### GUBERNATORIAL APPOINTMENT



Chairman Zander Guy and Commissioner Mike Herring (left) welcome the newly appointed Norman A. Mitchell, Sr., to the Commission.

In 2018 Governor Roy
Cooper announced the
appointment of Norman
A. Mitchell, Sr., a native of
Charlotte who previously
served for ten years on
the Mecklenburg Board of
County Commissioners.
He also served on the
state's Local Government
Retirement System Board
as an appointee of Gov.
Mike Easley. Commissioner

Mitchell is a combat-wounded veteran of the Vietnam War and a recipient of the Purple Heart.

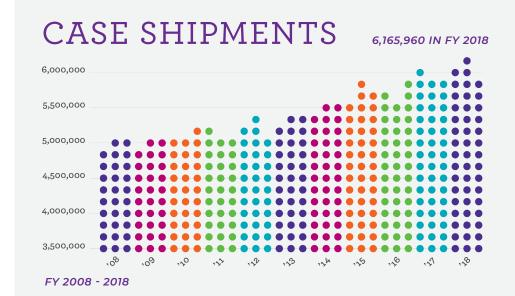
# GUBERNATORIAL PROCLAMATION

Gov. Roy Cooper proclaimed April as Alcohol Awareness Month joining with North Carolina's ABC Commission, university researchers, law enforcement agencies, local prevention coalitions, and other community leaders in addressing this challenging issue head-on.

"Underage drinking can keep young people from achieving success in school and work, harm their health, and put lives at risk," Gov. Cooper said. "Encouraging conversations about underage drinking is important to kids' futures and the future of our state"

"The Commission takes the issue of underage drinking prevention very seriously," said NC ABC Commission Chairman Zander Guy. "And we are glad to join Gov. Cooper in this important work."





## ABC BOARD NEWS

COUNTY/TOWN BOARD	ABC STORE	MIXED BEVERAGE
Belmont (Gaston)	Opened 1 New Store	-
Burke County	Voted <b>Yes</b>	Voted <b>Yes</b>
Cumberland County	Opened 1 New Store	-
Garland (Sampson)	-	Voted <b>Yes</b>
Hoke County	Opened 1 New Store	-
Maiden (Catawba)	-	Voted <b>Yes</b>
Mecklenburg County	Opened 2 New Stores	-

There were no stores closed during the year.

FY 2018

## NC DISTILLERIES

IN PRODUCTION AS OF JUNE 30, 2018

Asheville Distilling
Bogue Sound Distillery
Broad Branch Distillery
Broadslab Distillery
Brothers Vilgalys Spirits Co.
Call Family Distillers
Carolina Saloon Distillery
Copper Barrel Distillery
Covington Spirits
Dalton Distillery
Defiant Whisky

Diablo Distilleries
Doc Porters Distillery
Dragon Moonshine Co.
Durham Distillery
Eda Rhyne Distilling Co.
Elevated Mountain Distilling Co.
Fainting Goat Spirits
Fair Game Beverage Co.
First Flight Vodka
Foothills Distillery
Gambill Creek Distillers

Graybeard Distillery
Great Wagon Road Distilling Co.
H & H Distillery
Holman Distillery
Howling Moon
Lassiter Distilling Co.
Laws Distillery
Lizard Lick Brewing and Distillery
Mayberry Distillery
Mother Earth Spirits

Gold Leaf Distilling Co.

Muddy River Distillery
Mystic Farm and Distillery
Oak and Grist Distilling Co.
Oaklee Distilling Co.
Old Nick Williams Co.
Outer Banks Craft Distilling
Piedmont Distillers
Pinetop Distillery
Raleigh Rum Co.
Scotts Point Distillery
Seven Jars Distillery

Seventy Eight °C Spirits, Inc
South Mountain Distilling Co.
Southern Artisan Spirits
Southern Distilling Co.
Southern Grace Distilleries
Sutlers Spirit Co.
Three Stacks Distilling Co.
Top of the Hill Distillery
Waltons Distillery
Windsor Run Cellars

6 INDUSTRY DATA

# CHAIRMAN VISITS LOCAL BOARDS

After being appointed by Governor Roy Cooper, Zander Guy set a goal to personally visit every local ABC board during his tenure as Chairman. His longstanding commitment to making personal connections part of his regular business practice made the decision to travel the state an obvious choice.

See some of the sites that the Chairman visited in FY 2018 below:

**NASH COUNTY ABC GREENSBOROABC** During the board visits, Chairman Guy tours new and existing stores, reviews the selection of merchandise. **RAMSEUR** ABC learns about local operations, attends meetings in ABC office complexes, visits warehouses, and expresses his **HALIFAX** gratitude to all the people he meets COUNTY ASHEBORO along the way. ABC ABC **EDGECOMBE COUNTY ABC** COUNTRY **ABC** DARE COUNTY ABC TRIBAL ABC SILER CITY ABC WAKE COUNTY ABC Chairman Guy recognizes that PITTSBORO ABC local ABC board members and employees are on the front lines providing a valuable service beyond the **ORANGE** COUNTY job tasks they perform in the stores and on the board - they **PENDER** play the critically important COUNTY role of ambassadors for the ABC entire ABC system.

CHAIRMAN VISITS LOCAL BOARDS

# OPERATIONAL EXCELLENCE

The ABC Commission leadership team understands that to continue to be successful we need to constantly improve our business processes: to become more efficient and productive, and to respond to market changes faster, while at the same time providing better service to customers. Here is a snapshot of the services the Commission's work teams provide.



### INFORMATION TECHNOLOGY DIVISION

On the ABC Commission's website the general public can easily access the information they need via multiple user platforms. Permit holders have a self-help portal where they can submit their audit reports, premixing requests, and register/renew permits. And there is a special access portal for law enforcement officers to review permit data and submit violation reports.



mom-and-pop shops all the way to mega-corporations
with 50 different types of permit

applications. With great attention to detail, this division reviews and processes all permit applications for retail (restaurants, convenience stores, etc.), one-time (weddings or non-profit events), and commercial (breweries, wholesalers, etc.) activities. In FY18 the ABC Commission issued approximately

AUDIT
The Apermand rethes years in

**AUDIT/INVESTIGATION DIVISION** 

The ABC Commission works diligently to help permitted businesses comply with all the statutes and rules that govern an entity involved in the service or sale of alcohol. Throughout the year the Audit Division launches thousands of investigations and inspections, and conducts

full audits of retail locations across the state. In FY18 they gave 1,631 written warnings and submitted 104 violation reports to the Legal Division for consideration of sanctions against permit holders.

5,000 new permits and renewed 18,000 permits, while maintaining over 64,000 permanent permits (both in and out of state) generating more than \$25 million for the state's General Fund.

North Carolina law requires that all alcohol products be approved by the ABC Commission prior to being sold. Spirituous liquor products are approved by the Commission administration, while malt-beverages, fortified wine, and un-fortified wine products are processed by the Product Compliance Division. With more than 88,000 wine products and 20,000 beer products for sale in North Carolina the dedicated staff in the division stay busy maintaining compliance agreements with breweries, wineries, wholesalers, and non-resident suppliers, and in FY18 19,000 new beer and wine products were approved for sale.



Employees of the NC ABC Commission

## WHAT WE DO

Through continual modernization and streamlining of processes, the ABC Commission staff is meeting the demands of a growing state and a rapidly changing market, all while providing solid customer service in the following areas:

- Administration
- · Community Outreach
- Education
- · Human Resources
- Information Technology
- Inspections

- Investigations
- Legal
- Local ABC Board Support
- · Performance Audits
- Permitting
- · Price Management

- Product Compliance
- Public Affairs
- Reception
- Record Keeping
- · Rules Coordination
- Training

OPERATIONAL EXCELLENCE



# LEGAL DIVISION

The role of **Chief Regulator for all alcohol in the state** puts the ABC Commission squarely at the intersection of public health, public safety, and fair commercial regulation.



The ABC Commission collaborates with law enforcement agencies to help safeguard the public.



While sworn law officers do the enforcement, the ABC Commission utilizes suspensions and financial penalties to ensure that permit holders that have violated ABC laws are held accountable.



North Carolina's ABC Laws are found in **Chapter 18B of the NC General Statutes**. The ABC Commission's Rules are found in Title
4, Chapter 2 of the NC Administrative Code.



There were **1,360 violations received and processed** by our legal division during FY18.



Each month, the ABC Commission holds hearings for approximately 100 cases where the Commissioners determine whether these businesses should pay a fine or have their permits suspended.



In FY18, \$1,231,750 in fine payments were collected and then sent to the school districts in which the ABC violation occurred.



10 OPERATIONAL EXCELLENCE

# **EDUCATION OUTREACH DIVISION**

During the fiscal year, **ABC Commission** leaders and staff members participated in the construction of a Strategic Operating Plan to guide their work in combining two Divisions: the Initiative to Reduce Underage Drinking and the Seller/ Server Education Training programs under one new umbrella - Education Outreach. The united mission of the division is to educate the public and change the culture of underage drinking in North Carolina.



Jeff Strickland greets conference attendees at the Talk it Out exhibit booth.

#### INITIATIVE TO REDUCE UNDERAGE DRINKING

In FY18 the award winning Talk it Out campaign continued to run television, radio, movie theater and digital advertising in English and Spanish throughout the state. The campaign, which challenges parents to talk with adolescents about the dangers of underage drinking, was promoted on multiple social media platforms and garnered positive news media coverage state wide. The Initiative team members spoke about underage drinking prevention and hosted exhibit booths at many events in collaboration with community coalitions and statewide partners.

#### SELLER/SERVER **EDUCATION TRAINING**

To help ensure that all businesses fully comply with the alcohol laws and regulations, the ABC Commission offers training classes year-round, at no cost, through the Responsible Alcohol Seller/Server Program (RASP). During this course (taught in person and available on-line) permittees learn about preventing sales to underage and intoxicated persons, hours of sale, acceptable forms of identification, fake IDs, employee age requirements, and dram shop laws. In FY18 the Education team members worked throughout the year to deliver training programs to 5460 new and existing permit holders, and their employees, all across the state.



Charlie Fuller teaches Seller/Server Training class.

#### INICIE LA CONVERSACIÓN

# AWARD WINNING CAMPAIGN

#### **EVITE QUE LOS MENORES** DE EDAD CONSUMAN ALCOHOL.



The Talk It Out campaign earned two top awards from the Public **Relations Society of America, North** Carolina Chapter: the 2017 Silver Award of Excellence for Integrated Communications and the 2017 Silver 'Best In Show' Award.



Talk It Out campaign television commercials.



ADC DOADDC DV COUNTY		SALES		CTATE TAVEC	COCT OF	ODEDATINO	OTHER MISSING
ABC BOARDS BY COUNTY (NUMBER OF STORES)	GROSS SALES	PERCENT CHANGE OVER FY 2017	FORECAST FOR FY 2019	STATE TAXES COLLECTED	COST OF LIQUOR SOLD	OPERATING EXPENSES	OTHER INCOME & EXPENSE
ALAMANCE							
Alamance Municipal (5)	13,887,641	8.28%	14,973,500	3,242,721	7,213,574	2,234,525	5,395
ALLEGHANY							
Sparta (1)	851,613	8.31%	861,500	196,323	440,856	144,323	-156
ANSON							
Wadesboro (1)	1,451,913	4.15%	1,424,708	328,386	775,153	252,221	877
ASHE							
West Jefferson (1)	1,897,140	7.36%	1,992,000	431,816	1,005,932	284,316	0
AVERY							
High Country (1)	3,426,182	6.41%	3,427,274	806,498	1,765,913	465,682	1,944
BEAUFORT COUNTY (6)	5,511,563	3.19%	5,635,676	1,257,993	2,839,851	1,021,917	-6,973
BERTIE COUNTY (1)	801,617	2.01%	805,000	178,249	436,806	186,331	75
BLADEN							
Elizabethtown (1)	1,431,145	1.96%	1,345,661	323,843	760,179	210,955	71
BRUNSWICK							
Belville (2)	3,946,454	10.31%	4,007,188	885,210	2,124,383	603,423	60
Boiling Spring Lakes (1)	824,078	4.41%	900,000	186,246	436,971	164,869	55
Brunswick County (2)	3,297,755	7.56%	2,984,105	773,844	1,711,981	575,496	7,382
Calabash (1)	1,691,269	7.42%	1,734,326	401,030	897,215	257,476	5,330
Oak Island (1)	3,216,404	7.89%	3,500,000	762,138	1,650,999	466,758	16,197
Ocean Isle Beach (1)	2,308,187	6.65%	2,380,000	540,922	1,188,549	343,466	1,254
Shallotte (1)	1,959,713	2.29%	1,935,000	453,794	1,039,267	315,267	277
Southport (1)	3,282,533	8.83%	3,388,009	771,237	1,704,814	454,135	-1,890
Sunset Beach (1)	1,702,590	2.90%	1,637,402	390,741	890,224	300,686	-9,266
ВИМСОМВЕ							
Asheville (9)	35,276,302	7.82%	37,524,000	8,582,056	17,572,203	4,684,554	-118,270
Black Mountain (1)	2,365,482	-0.04%	2,541,328	543,444	1,244,624	352,097	747
Weaverville (1)	3,032,960	7.77%	3,039,477	687,810	1,604,724	502,990	-53,372
Woodfin (1)	1,789,610	1.89%	1,817,164	403,750	956,732	349,766	1,152
BURKE							
Morganton (1)	3,447,068	6.66%	3,350,000	796,726	1,806,122	394,827	643

DISTRIBUTION 2018   FY 2018   DISTRIBUTION FY 2017   FY 2018   FY 2019		LOCAL PROFIT	LOCAL DIS	STRIBUTIONS	
69,955       8,21%       58,175       43,245       80,676         97,030       6,68%       89,669       83,800       62,597         175,076       9,23%       166,299       79,470       94,000         390,033       11,38%       324,657       322,805       294,680         384,829       6,98%       413,439       253,085       192,515         306       0,04%       -15,335       0       12,800         136,239       9,52%       133,435       116,348       125,500         333,498       8,45%       235,534       269,339       193,500         36,047       4,37%       34,667       26,467       38,500         243,816       7,39%       256,866       44,542       42,330         140,878       8,33%       123,557       116,206       94,600         352,706       10,97%       262,114       288,638       281,060         236,504       10,25%       195,653       224,400       234,970         151,662       7,74%       176,875       180,928       30,000         350,457       10,68%       306,991       320,457       296,909         111,673       6,56%       118,776				FY 2018	FORECAST FOR FY 2019
69,955       8,21%       58,175       43,245       80,676         97,030       6,68%       89,669       83,800       62,597         175,076       9,23%       166,299       79,470       94,000         390,033       11,38%       324,657       322,805       294,680         384,829       6,98%       413,439       253,085       192,515         306       0,04%       -15,335       0       12,800         136,239       9,52%       133,435       116,348       125,500         333,498       8,45%       235,534       269,339       193,500         36,047       4,37%       34,667       26,467       38,500         243,816       7,39%       256,866       44,542       42,330         140,878       8,33%       123,557       116,206       94,600         352,706       10,97%       262,114       288,638       281,060         236,504       10,25%       195,653       224,400       234,970         151,662       7,74%       176,875       180,928       30,000         350,457       10,68%       306,991       320,457       296,909         111,673       6,56%       118,776					
97,030 6.68% 89,669 83,800 62,597  175,076 9.23% 166,299 79,470 94,000  390,033 11.38% 324,657 322,805 294,680 384,829 6.98% 413,439 253,085 192,515 306 0.04% -15,335 0 12,800  136,239 9.52% 133,435 116,348 125,500  333,498 8.45% 235,534 269,339 193,500 36,047 4.37% 34,667 26,467 38,500 243,816 7.39% 256,866 44,542 42,330 140,878 8.33% 123,557 116,206 94,600 352,706 10.97% 262,114 288,638 281,060 236,504 10.25% 195,653 224,400 234,970 151,662 7.74% 176,875 180,928 30,000 350,457 10.68% 306,991 320,457 296,909 111,673 6.56% 118,776 55,685 48,700	1,202,216	8.66%	788,343	1,079,896	827,800
97,030 6.68% 89,669 83,800 62,597  175,076 9.23% 166,299 79,470 94,000  390,033 11.38% 324,657 322,805 294,680 384,829 6.98% 413,439 253,085 192,515 306 0.04% -15,335 0 12,800  136,239 9.52% 133,435 116,348 125,500  333,498 8.45% 235,534 269,339 193,500 36,047 4.37% 34,667 26,467 38,500 243,816 7.39% 256,866 44,542 42,330 140,878 8.33% 123,557 116,206 94,600 352,706 10.97% 262,114 288,638 281,060 236,504 10.25% 195,653 224,400 234,970 151,662 7.74% 176,875 180,928 30,000 350,457 10.68% 306,991 320,457 296,909 111,673 6.56% 118,776 55,685 48,700					
175,076       9.23%       166,299       79,470       94,000         390,033       11.38%       324,657       322,805       294,680         384,829       6.98%       413,439       253,085       192,515         306       0.04%       -15,335       0       12,800         136,239       9.52%       133,435       116,348       125,500         333,498       8.45%       235,534       269,339       193,500         36,047       4.37%       34,667       26,467       38,500         243,816       7.39%       256,866       44,542       42,330         140,878       8.33%       123,557       116,206       94,600         352,706       10.97%       262,114       288,638       281,060         236,504       10.25%       195,653       224,400       234,970         151,662       7.74%       176,875       180,928       30,000         350,457       10.68%       306,991       320,457       296,909         111,673       6.56%       118,776       55,685       48,700	69,955	8.21%	58,175	43,245	80,676
175,076       9.23%       166,299       79,470       94,000         390,033       11.38%       324,657       322,805       294,680         384,829       6.98%       413,439       253,085       192,515         306       0.04%       -15,335       0       12,800         136,239       9.52%       133,435       116,348       125,500         333,498       8.45%       235,534       269,339       193,500         36,047       4.37%       34,667       26,467       38,500         243,816       7.39%       256,866       44,542       42,330         140,878       8.33%       123,557       116,206       94,600         352,706       10.97%       262,114       288,638       281,060         236,504       10.25%       195,653       224,400       234,970         151,662       7.74%       176,875       180,928       30,000         350,457       10.68%       306,991       320,457       296,909         111,673       6.56%       118,776       55,685       48,700					
390,033 11.38% 324,657 322,805 294,680 384,829 6.98% 413,439 253,085 192,515 306 0.04% -15,335 0 12,800  136,239 9.52% 133,435 116,348 125,500  333,498 8.45% 235,534 269,339 193,500 36,047 4.37% 34,667 26,467 38,500 243,816 7.39% 256,866 44,542 42,330 140,878 8.33% 123,557 116,206 94,600 352,706 10.97% 262,114 288,638 281,060 236,504 10.25% 195,653 224,400 234,970 151,662 7.74% 176,875 180,928 30,000 350,457 10.68% 306,991 320,457 296,909 111,673 6.56% 118,776 55,685 48,700	97,030	6.68%	89,669	83,800	62,597
390,033 11.38% 324,657 322,805 294,680 384,829 6.98% 413,439 253,085 192,515 306 0.04% -15,335 0 12,800  136,239 9.52% 133,435 116,348 125,500  333,498 8.45% 235,534 269,339 193,500 36,047 4.37% 34,667 26,467 38,500 243,816 7.39% 256,866 44,542 42,330 140,878 8.33% 123,557 116,206 94,600 352,706 10.97% 262,114 288,638 281,060 236,504 10.25% 195,653 224,400 234,970 151,662 7.74% 176,875 180,928 30,000 350,457 10.68% 306,991 320,457 296,909 111,673 6.56% 118,776 55,685 48,700					
384,829       6.98%       413,439       253,085       192,515         306       0.04%       -15,335       0       12,800         136,239       9.52%       133,435       116,348       125,500         333,498       8.45%       235,534       269,339       193,500         36,047       4.37%       34,667       26,467       38,500         243,816       7.39%       256,866       44,542       42,330         140,878       8.33%       123,557       116,206       94,600         352,706       10.97%       262,114       288,638       281,060         236,504       10.25%       195,653       224,400       234,970         151,662       7.74%       176,875       180,928       30,000         350,457       10.68%       306,991       320,457       296,909         111,673       6.56%       118,776       55,685       48,700	175,076	9.23%	166,299	79,470	94,000
384,829       6.98%       413,439       253,085       192,515         306       0.04%       -15,335       0       12,800         136,239       9.52%       133,435       116,348       125,500         333,498       8.45%       235,534       269,339       193,500         36,047       4.37%       34,667       26,467       38,500         243,816       7.39%       256,866       44,542       42,330         140,878       8.33%       123,557       116,206       94,600         352,706       10.97%       262,114       288,638       281,060         236,504       10.25%       195,653       224,400       234,970         151,662       7.74%       176,875       180,928       30,000         350,457       10.68%       306,991       320,457       296,909         111,673       6.56%       118,776       55,685       48,700	200 022	11 2007	224 / 57	222.005	204 (00
306       0.04%       -15,335       0       12,800         136,239       9.52%       133,435       116,348       125,500         333,498       8.45%       235,534       269,339       193,500         36,047       4.37%       34,667       26,467       38,500         243,816       7.39%       256,866       44,542       42,330         140,878       8.33%       123,557       116,206       94,600         352,706       10.97%       262,114       288,638       281,060         236,504       10.25%       195,653       224,400       234,970         151,662       7.74%       176,875       180,928       30,000         350,457       10.68%       306,991       320,457       296,909         111,673       6.56%       118,776       55,685       48,700					
136,239       9.52%       133,435       116,348       125,500         333,498       8.45%       235,534       269,339       193,500         36,047       4.37%       34,667       26,467       38,500         243,816       7.39%       256,866       44,542       42,330         140,878       8.33%       123,557       116,206       94,600         352,706       10.97%       262,114       288,638       281,060         236,504       10.25%       195,653       224,400       234,970         151,662       7.74%       176,875       180,928       30,000         350,457       10.68%       306,991       320,457       296,909         111,673       6.56%       118,776       55,685       48,700	-				
333,498       8.45%       235,534       269,339       193,500         36,047       4.37%       34,667       26,467       38,500         243,816       7.39%       256,866       44,542       42,330         140,878       8.33%       123,557       116,206       94,600         352,706       10.97%       262,114       288,638       281,060         236,504       10.25%       195,653       224,400       234,970         151,662       7.74%       176,875       180,928       30,000         350,457       10.68%       306,991       320,457       296,909         111,673       6.56%       118,776       55,685       48,700	306	0.04%	-15,335	0	12,800
333,498       8.45%       235,534       269,339       193,500         36,047       4.37%       34,667       26,467       38,500         243,816       7.39%       256,866       44,542       42,330         140,878       8.33%       123,557       116,206       94,600         352,706       10.97%       262,114       288,638       281,060         236,504       10.25%       195,653       224,400       234,970         151,662       7.74%       176,875       180,928       30,000         350,457       10.68%       306,991       320,457       296,909         111,673       6.56%       118,776       55,685       48,700	127 220	0.520/	122.425	11/ 240	125 500
36,047       4.37%       34,667       26,467       38,500         243,816       7.39%       256,866       44,542       42,330         140,878       8.33%       123,557       116,206       94,600         352,706       10.97%       262,114       288,638       281,060         236,504       10.25%       195,653       224,400       234,970         151,662       7.74%       176,875       180,928       30,000         350,457       10.68%       306,991       320,457       296,909         111,673       6.56%       118,776       55,685       48,700	136,239	9.52%	133,435	116,348	125,500
36,047       4.37%       34,667       26,467       38,500         243,816       7.39%       256,866       44,542       42,330         140,878       8.33%       123,557       116,206       94,600         352,706       10.97%       262,114       288,638       281,060         236,504       10.25%       195,653       224,400       234,970         151,662       7.74%       176,875       180,928       30,000         350,457       10.68%       306,991       320,457       296,909         111,673       6.56%       118,776       55,685       48,700	222 400	0.450/	225 524	240.220	102 500
243,816       7.39%       256,866       44,542       42,330         140,878       8.33%       123,557       116,206       94,600         352,706       10.97%       262,114       288,638       281,060         236,504       10.25%       195,653       224,400       234,970         151,662       7.74%       176,875       180,928       30,000         350,457       10.68%       306,991       320,457       296,909         111,673       6.56%       118,776       55,685       48,700			·		
140,878       8.33%       123,557       116,206       94,600         352,706       10.97%       262,114       288,638       281,060         236,504       10.25%       195,653       224,400       234,970         151,662       7.74%       176,875       180,928       30,000         350,457       10.68%       306,991       320,457       296,909         111,673       6.56%       118,776       55,685       48,700	-				
352,706       10.97%       262,114       288,638       281,060         236,504       10.25%       195,653       224,400       234,970         151,662       7.74%       176,875       180,928       30,000         350,457       10.68%       306,991       320,457       296,909         111,673       6.56%       118,776       55,685       48,700	-				
236,504       10.25%       195,653       224,400       234,970         151,662       7.74%       176,875       180,928       30,000         350,457       10.68%       306,991       320,457       296,909         111,673       6.56%       118,776       55,685       48,700					
151,662     7.74%     176,875     180,928     30,000       350,457     10.68%     306,991     320,457     296,909       111,673     6.56%     118,776     55,685     48,700	-				
350,457       10.68%       306,991       320,457       296,909         111,673       6.56%       118,776       55,685       48,700					
111,673 6.56% 118,776 55,685 48,700			·		·
	-		· ·		· ·
	111,073	0.30%	110,770	33,063	40,700
4,319,219 12.24% 3,823,126 3,567,085 3,198,674	4 319 219	12 24%	3 823 126	3 567 085	3 198 674
226,064 9.56% 225,008 98,964 183,000					
184,064 6.07% 170,870 63,313 52,620	-				
80,514 4.50% 75,279 24,801 68,000					· ·
10,27	00,014	1.3070	10,217	24,001	00,000
450,036 13.06% 375,798 452,189 403,510	450,036	13.06%	375,798	452,189	403,510



From Left to Right: Colonel Glenn McNeill, Chairman Zander Guy, Barry Lee, Derek Braxton, Department of Public Safety Secretary Erik Hooks

### LB&B ASSOCIATES

#### NCABC DISTRIBUTION CENTER

The ABC Commission contracts with a privately owned company for the receipt, storage, and distribution of spirituous liquor throughout the state. The warehouse operates under a bailment system, in which the ownership of the product remains with the distillery, until it is delivered to the local ABC Boards.

The State of North Carolina has no public monies invested in spirituous liquor.



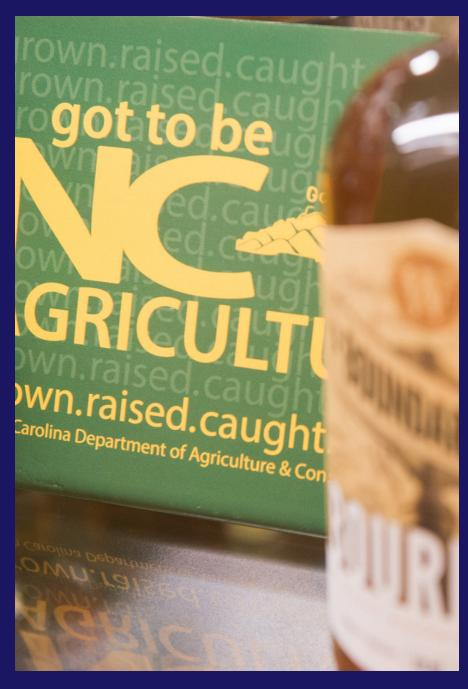
ADO DOADDO DV COUNTY		SALES	
ABC BOARDS BY COUNTY (NUMBER OF STORES)	GROSS SALES	PERCENT CHANGE OVER FY 2017	FORECAST FOR FY 2019
Valdese (1)	1,050,371	3.42%	1,044,075
CABARRUS			
Concord (6)	16,979,957	7.61%	19,300,000
Mount Pleasant (1)	862,302	14.17%	935,000
CALDWELL			
Granite Falls (1)	1,171,149	11.31%	1,080,500
Lenoir City (2)	3,496,165	3.70%	3,455,750
CAMDEN COUNTY (2)	1,442,263	6.37%	1,523,255
CARTERET COUNTY (6)	14,911,891	4.14%	15,250,000
CASWELL COUNTY (4)	2,180,612	0.10%	2,192,000
CATAWBA COUNTY (11)	20,122,348	4.47%	19,827,277
CHATHAM COUNTY			
Chatham County (3)	3,932,907	12.08%	4,025,253
Pittsboro (1)	1,523,273	8.99%	1,551,437
Siler City (1)	1,402,682	-1.40%	1,441,400
CHEROKEE			
Andrews (1)	776,768	4.92%	831,000
Murphy (1)	3,160,125	7.36%	3,269,000
CHOWAN COUNTY (1)	1,513,349	3.92%	1,570,750
CLAY COUNTY (1)	2,467,339	6.32%	2,501,500
CLEVELAND			
Kings Mountain (1)	1,808,288	10.76%	1,853,121
Shelby (2)	4,629,940	4.13%	4,826,000
COLUMBUS			
Brunswick (1)	492,147	-6.53%	549,000
Lake Waccamaw (1)	430,951	5.09%	455,000
Tabor City (1)	815,143	3.90%	818,000
West Columbus (1)	652,447	-3.95%	712,700
Whiteville (1)	1,307,565	5.93%	1,100,000
CRAVEN COUNTY (5)	10,758,813	3.85%	10,857,756
CUMBERLAND COUNTY (11)	36,386,430	3.65%	36,000,000

07175 711/50	2007.05				LOCAL PROFITS			LOCAL DISTRIBUTIONS		
STATE TAXES COLLECTED	COST OF LIQUOR SOLD	OPERATING EXPENSES	OTHER INCOME & EXPENSE	PROFIT BEFORE DISTRIBUTION 2018	PROFIT PERCENT FY 2018	PROFIT BEFORE DISTRIBUTION FY 2017	FY 2018	FORECAST FOR FY 2019		
240,448	542,920	210,981	-6,482	49,540	4.72%	43,383	0	0		
3,985,321	8,686,922	2,215,715	-36,777	2,055,222	12.10%	1,785,851	689,479	795,000		
196,310	454,814	175,180	1,321	37,319	4.33%	16,699	27,735	3,500		
264,669	608,796	190,226	4,805	112,263	9.59%	68,878	112,263	59,100		
795,406	1,834,023	525,774	-50	340,912	9.75%	328,168	315,150	278,000		
324,970	768,871	274,939	16	73,499	5.10%	64,567	70,015	35,200		
3,518,056	7,571,134	1,993,578	207,756	2,036,879	13.66%	1,808,941	1,596,939	1,149,100		
494,757	1,164,788	475,045	1,876	47,898	2.20%	63,808	64,368	55,529		
4,676,360	10,477,231	3,252,522	1,265	1,717,500	8.54%	1,396,849	1,037,961	1,017,950		
891,638	2,055,811	791,739	124	193,843	4.93%	112,134	120,462	122,770		
349,747	797,493	209,839	506	166,700	10.94%	135,759	128,268	84,455		
317,127	740,223	240,684	-1,480	103,168	7.36%	98,521	53,251	55,000		
175,340	411,855	180,597	27	9,003	1.16%	-10,029	7,143	14,104		
715,947	1,678,207	519,391	540	247,120	7.82%	215,273	159,000	118,000		
346,848	805,154	240,922	2,398	122,823	8.12%	94,856	123,606	80,000		
559,647	1,303,992	361,454	318	242,564	9.83%	230,597	233,572	117,000		
410,985	960,638	273,241	1,515	164,939	9.12%	133,334	85,607	117,542		
1,061,049	2,437,123	810,080	-396	321,292	6.94%	310,921	321,074	355,500		
110,660	266,447	91,878	5,206	28,368	5.76%	34,830	35,751	11,700		
97,065	226,474	78,875	14	28,551	6.63%	539	11,899	14,750		
183,113	432,764	102,953	262	96,575	11.85%	62,854	92,918	28,420		
147,339	351,177	143,775	199	10,355	1.59%	29,801	3,000	9,000		
299,350	689,810	229,796	1,799	90,408	6.91%	75,650	85,991	67,773		
2,500,105	5,613,983	1,505,089	956	1,140,592	10.60%	965,054	839,689	835,000		
8,511,216	18,722,759	5,138,327	2,634	4,016,762	11.04%	4,088,589	4,184,420	2,866,543		

ADO DOADDO DV COUNTY		SALES		OTATE TAVES	0007.05		
ABC BOARDS BY COUNTY (NUMBER OF STORES)	GROSS SALES	PERCENT CHANGE OVER FY 2017	FORECAST FOR FY 2019	STATE TAXES COLLECTED	COST OF LIQUOR SOLD	OPERATING EXPENSES	OTHER INCOME & EXPENSE
CURRITUCK COUNTY (3)	5,922,076	3.57%	5,503,501	1,363,209	3,100,183	825,503	1,773
DARE COUNTY (5)	17,727,401	2.71%	18,000,000	4,195,948	9,057,577	2,112,741	12,853
DAVIDSON							
Lexington (2)	4,736,408	4.92%	5,120,600	1,083,353	2,500,043	550,435	-1,453
Thomasville (1)	3,154,199	6.18%	3,205,180	721,150	1,702,339	465,330	45,640
DAVIE							
Cooleemee (1)	1,198,050	5.11%	1,192,852	277,608	632,465	256,107	3,606
DUPLIN							
Kenansville (1)	553,848	1.95%	544,000	124,631	297,279	101,917	31
Wallace (1)	1,619,254	0.78%	1,651,000	372,175	859,547	274,686	21
Warsaw (1)	641,545	15.63%	667,300	140,583	353,736	138,768	10
DURHAM COUNTY (8)	37,346,615	3.53%	37,927,101	8,779,091	19,295,261	5,081,067	-5,929
EDGECOMBE COUNTY (5)	4,971,907	5.66%	4,949,000	1,124,267	2,650,481	836,892	1,137
FORSYTH							
Triad Municipal (14)	47,391,018	4.64%	48,683,763	11,054,247	24,554,970	6,091,038	-19,051
FRANKLIN							
Bunn (1)	879,957	4.85%	885,800	197,705	479,804	156,825	165
Franklinton (1)	1,171,715	6.85%	1,423,884	263,425	628,163	173,221	230
Louisburg (1)	1,645,497	2.28%	1,718,573	373,539	881,203	312,577	112
Youngsville (1)	1,254,607	11.31%	1,251,884	284,088	665,818	197,765	0
GASTON							
Belmont (1) Opened December 2018	1,251,944	-	2,492,100	294,020	642,689	313,195	45,054
Bessemer City (1)	550,334	4.10%	662,500	126,111	290,311	133,066	75
Cherryville (1)	1,050,439	3.09%	1,019,550	232,704	568,633	222,598	366
Cramerton (2)	3,030,341	8.59%	2,920,000	688,054	1,598,702	604,690	-49,214
Gastonia (5)	11,041,776	4.63%	11,410,000	2,564,434	5,743,686	1,686,724	33,877
Mount Holly (1)	2,216,530	-1.67%	2,150,550	504,442	1,176,633	308,241	-7,743
GATES COUNTY (2)	768,258	5.68%	774,000	172,668	412,343	179,919	0
GRANVILLE COUNTY (2)	4,323,727	4.04%	4,600,000	982,179	2,304,399	628,446	33,559
GREENE COUNTY (2)	798,146	4.93%	790,000	179,410	430,939	179,834	7,082
GUILFORD							

	LOCAL PROFIT	LOCAL DIS	STRIBUTIONS	
PROFIT BEFORE DISTRIBUTION 2018	PROFIT PERCENT FY 2018	PROFIT BEFORE DISTRIBUTION FY 2017	FY 2018	FORECAST FOR FY 2019
634,954	10.72%	566,738	634,954	253,175
2,373,988	13.39%	2,306,562	2,045,533	2,440,125
601,124	12.69%	553,945	538,250	338,900
311,020	9.86%	288,418	117,372	118,500
35,476	2.96%	33,089	35,480	18,500
30,052	5.43%	21,714	30,052	850
112,867	6.97%	138,717	117,133	164,730
8,468	1.32%	-1,717	8,469	0
4,185,267	11.21%	4,026,524	3,198,327	2,509,109
361,404	7.27%	260,102	311,404	158,500
5,671,712	11.97%	5,470,785	5,060,168	4,541,418
45,788	5.20%	45,573	39,788	30,142
107,136	9.14%	86,949	102,936	58,000
78,290	4.76%	107,521	64,290	99,718
106,936	8.52%	87,742	105,313	40,000
47,094	3.76%		0	5,700
921	0.17%	3,236	15,000	0
26,870	2.56%	27,705	29,558	22,500
89,681	2.96%	108,600	78,187	85,000
1,080,809	9.79%	974,041	1,007,242	526,000
219,471	9.90%	264,580	242,768	200,170
3,328	0.43%	-2,118	3,000	3,000
442,262	10.23%	437,486	129,857	123,000
15,045	1.88%	19,773	14,045	2,000






ADO DO ADDO DV COUNTY		SALES	
ABC BOARDS BY COUNTY (NUMBER OF STORES)	GROSS SALES	PERCENT CHANGE OVER FY 2017	FORECAST FOR FY 2019
Gibsonville (1)	1,240,216	4.44%	1,189,025
Greensboro (15)	49,018,578	4.20%	50,558,283
High Point (6)	18,695,611	3.03%	18,807,050
HALIFAX COUNTY (5)	5,305,623	1.63%	5,362,878
HARNETT			
Angier (1)	2,139,571	10.71%	2,175,206
Dunn (2)	2,469,394	6.10%	2,519,244
Lillington (1)	1,894,429	8.18%	1,900,000
HAYWOOD			
Canton (1)	1,472,954	6.06%	1,500,000
Maggie Valley (2)	2,522,346	0.29%	2,534,000
Waynesville (1)	2,855,668	7.50%	2,915,000
HENDERSON			
Fletcher (1)	2,283,034	7.73%	2,348,555
Hendersonville (3)	7,164,645	7.20%	7,300,000
Laurel Park (1)	1,305,390	2.81%	1,290,000
HERTFORD COUNTY (3)	2,373,614	2.97%	2,377,000
HOKE COUNTY (2)	2,269,875	45.67%	2,205,000
HYDE COUNTY (2)	798,758	-3.65%	850,600
IREDELL			
Mooresville (3)	11,475,180	5.60%	11,652,094
Statesville (2)	6,209,781	1.38%	6,031,124
Troutman (1)	1,382,368	95.22%	1,378,500
JACKSON COUNTY (2)	4,830,730	4.25%	4,778,068
JOHNSTON COUNTY (8)	16,105,459	7.91%	17,545,329
JONES COUNTY (3)	1,101,120	5.11%	1,050,000
LEE			
Sanford (2)	6,069,000	6.10%	6,098,000
LENOIR COUNTY (3)	4,534,340	5.89%	4,405,000
LINCOLN			
Lincoln County (2)	3,924,518	15.20%	4,166,957

CTATE TAVEC	0007.05				LOCAL PROFITS			LOCAL DISTRIBUTIONS	
STATE TAXES COLLECTED	COST OF LIQUOR SOLD	OPERATING EXPENSES	OTHER INCOME & EXPENSE	PROFIT BEFORE DISTRIBUTION 2018	PROFIT PERCENT FY 2018	PROFIT BEFORE DISTRIBUTION FY 2017	FY 2018	FORECAST FOR FY 2019	
281,001	655,164	214,519	-3,232	86,300	6.96%	69,342	16,260	18,000	
11,561,749	25,085,551	6,748,220	-2,089	5,620,969	11.47%	5,014,131	4,720,969	4,415,377	
4,303,392	9,646,875	2,710,514	9,126	2,043,956	10.93%	1,995,022	2,179,686	1,685,727	
1,208,633	2,811,743	991,057	5,715	299,905	5.65%	307,004	223,866	183,577	
								_	
480,775	1,150,214	300,436	302	208,448	9.74%	139,994	69,128	103,127	
561,542	1,315,389	433,449	6,152	165,166	6.69%	161,843	146,675	136,675	
444,944	984,674	309,826	-4,121	150,864	7.96%	143,728	11,597	117,560	
333,680	785,068	293,337	-408	60,461	4.10%	48,167	14,427	20,700	
575,462	1,341,410	479,778	-17,388	108,308	4.29%	140,209	4,358	30,000	
663,981	1,477,587	399,805	-26,060	288,235	10.09%	236,079	112,775	159,460	
512,560	1,210,565	403,360	-1,520	155,029	6.79%	135,238	85,449	181,180	
1,662,303	3,741,757	1,157,031	0	603,554	8.42%	533,318	437,218	385,000	
300,429	684,508	245,523	841	75,771	5.80%	71,409	67,580	65,100	
536,625	1,304,491	503,266	668	29,900	1.26%	41,939	68,670	56,187	
514,852	1,201,792	367,163	-2,890	183,178	8.07%	188,254	110,074	42,000	
192,649	400,481	158,305	5,882	53,205	6.66%	51,553	25,522	27,800	
2,689,146	5,958,492	1,147,863	6,474	1,686,153	14.69%	1,539,565	1,766,100	1,605,000	
1,429,000	3,278,868	957,869	4,671	548,715	8.84%	536,393	578,074	252,632	
309,176	731,935	224,412	-20,566	96,279	6.96%	30,400	20,522	20,897	
1,134,970	2,477,022	632,689	1,332	587,381	12.16%	577,241	454,379	453,000	
3,702,262	8,500,360	2,103,732	537	1,799,642	11.17%	1,506,606	1,460,821	1,741,125	
247,614	589,977	239,867	0	23,662	2.15%	28,094	500	0	
1,393,426	3,198,703	1,007,926	3,175	472,120	7.78%	388,176	393,804	310,000	
1,040,747	2,369,565	695,645	-48	428,335	9.45%	384,806	378,335	242,800	
904,227	2,034,878	455,559	4,273	534,127	13.61%	437,858	254,451	256,200	

ABC BOARDS BY COUNTY (NUMBER OF STORES)		SALES		CTATE TAVEC	0007.05		
	GROSS SALES	PERCENT CHANGE OVER FY 2017	FORECAST FOR FY 2019	STATE TAXES COLLECTED	COST OF LIQUOR SOLD	OPERATING EXPENSES	OTHER INCOME & EXPENSE
Lincolnton (2)	2,918,471	6.32%	3,080,000	668,704	1,511,835	550,848	8,261
MACON							
Franklin (1)	2,812,251	4.08%	2,993,275	644,116	1,483,186	614,242	623
Highlands (1)	1,908,492	5.11%	2,084,948	461,897	956,247	347,360	80
MARTIN COUNTY (2)	2,154,425	1.80%	2,195,000	485,840	1,131,286	377,405	0
MCDOWELL							
Marion (2)	2,702,204	7.18%	2,878,914	620,060	1,434,100	434,515	-22,351
MECKLENBURG COUNTY (26)	163,649,611	7.72%	170,500,000	39,588,039	82,514,324	17,425,584	272,450
MITCHELL							
Spruce Pine (1)	1,317,063	3.71%	1,300,000	299,479	705,949	219,113	0
MONTGOMERY (2)	1,672,531	4.70%	1,611,191	383,933	873,509	361,937	342
MOORE COUNTY (4)	11,924,758	6.93%	12,220,000	2,819,039	6,117,319	1,100,414	498
NASH COUNTY (9)	11,019,621	3.63%	10,800,000	2,528,939	5,721,588	1,666,654	5,923
NEW HANOVER COUNTY (8)	45,858,126	3.83%	44,000,000	11,041,694	22,651,375	5,554,250	148,635
NORTHAMPTON COUNTY (4)	1,071,214	2.21%	1,050,000	240,982	572,302	242,254	0
ONSLOW COUNTY (6)	18,062,865	5.83%	16,940,000	4,250,317	9,240,518	2,838,504	1,519
ORANGE COUNTY (8)	20,184,369	3.27%	20,780,685	4,763,134	10,468,853	3,783,190	-94,274
PAMLICO COUNTY (2)	1,385,082	-0.09%	1,486,500	315,938	757,943	240,195	109
PASQUOTANK COUNTY (1)	3,568,227	0.50%	3,520,000	831,839	1,854,197	412,751	75
PENDER COUNTY (4)	6,892,547	5.04%	7,289,805	1,601,834	3,594,806	1,172,234	315
PERQUIMANS							
Hertford (1)	1,107,802	0.75%	1,056,000	249,436	575,608	194,576	572
PERSON COUNTY (2)	3,322,752	4.09%	3,298,443	760,104	1,742,682	412,553	4,268
PITT COUNTY (8)	19,443,653	2.77%	19,646,500	4,577,011	9,961,663	2,447,498	4,162
POLK							
Columbus (1)	676,163	8.12%	657,270	153,136	373,012	123,895	0
Tryon (1)	495,226	4.92%	591,560	118,029	249,938	92,372	0
RANDOLPH							
Asheboro (1)	3,376,600	-2.15%	3,350,250	776,826	1,746,670	535,839	1,246
Liberty (1)	856,588	-3.07%	868,932	192,761	457,654	180,740	40
Ramseur (1)	552,487	922.14%	696,050	124,154	294,998	145,014	0

	LOCAL PROFIT	LOCAL DISTRIBUTIONS		
PROFIT BEFORE DISTRIBUTION 2018	PROFIT PERCENT FY 2018	PROFIT BEFORE DISTRIBUTION FY 2017	FY 2018	FORECAST FOR FY 2019
195,345	6.69%	33,603	195,346	199,100
71,330	2.54%	58,234	70,000	72,200
143,068	7.50%	109,363	75,000	124,306
159,894	7.42%	134,680	121,433	101,500
191,178	7.07%	157,151	168,990	174,500
24,394,114	14.91%	22,610,066	19,660,664	16,387,784
92,522	7.02%	97,501	50,615	51,010
53,494	3.20%	46,000	50,302	8,000
1,888,484	15.84%	1,662,125	1,114,060	1,268,452
1,108,363	10.06%	1,045,819	767,244	572,400
6,759,442	14.74%	6,342,810	5,284,960	5,562,811
15,676	1.46%	16,962	0	621
1,735,045	9.61%	1,654,044	996,549	1,202,500
1,074,918	5.33%	1,303,231	861,800	939,000
71,115	5.13%	85,785	61,115	42,500
469,515	13.16%	446,807	393,366	324,500
523,988	7.60%	533,806	492,967	675,438
88,754	8.01%	83,280	88,754	43,400
411,681	12.39%	345,282	393,949	297,000
2,461,643	12.66%	2,389,488	1,870,358	1,480,000
26,120	3.86%	33,362	5,801	8,500
34,887	7.04%	16,352	2,565	19,100
318,511	9.43%	391,048	355,167	237,762
25,473	2.97%	38,147	25,102	23,160
-11,679	-2.11%	-8,496	0	2,500





	SALES					
ABC BOARDS BY COUNTY (NUMBER OF STORES)	GROSS SALES	PERCENT CHANGE OVER FY 2017	FORECAST FOR FY 2019			
Randleman (1)	1,688,876	4.96%	2,069,000			
RICHMOND						
Hamlet (1)	1,125,196	6.48%	1,199,500			
Rockingham (2)	2,393,447	2.63%	2,321,500			
ROBESON						
Fairmont (1)	707,074	3.87%	697,500			
Lumberton (2)	3,909,298	8.47%	4,100,000			
Maxton (1)	813,206	6.01%	1,135,796			
Pembroke (1)	1,258,699	1.26%	1,330,000			
Red Springs (1)	725,729	1.66%	782,004			
Rowland (1)	244,751	0.03%	250,000			
Saint Pauls (1)	1,293,033	1.84%	1,308,100			
ROCKINGHAM						
Eden (1)	1,844,929	1.90%	1,835,000			
Madison (1)	1,383,394	7.47%	1,400,000			
Reidsville (1)	2,507,329	6.00%	2,400,000			
ROWAN/KANNAPOLIS (7)	13,395,949	3.28%	13,730,750			
RUTHERFORD						
Forest City (1)	2,298,809	6.49%	2,392,000			
Lake Lure (1)	919,544	2.86%	915,000			
Rutherfordton (1)	1,406,423	4.88%	1,431,165			
SAMPSON						
Clinton (1)	2,198,334	2.86%	2,193,300			
Newton Grove (1)	532,584	10.02%	568,000			
Roseboro (1)	960,571	4.13%	941,250			
SCOTLAND COUNTY (1)	2,142,529	2.76%	2,049,845			
STANLY						
Albemarle (1)	3,195,294	4.32%	3,187,500			
Locust (1)	1,849,995	8.14%	1,890,000			
Norwood (1)	589,199	3.46%	555,000			
STOKES						

				LOCAL PROFITS			LOCAL DISTRIBUTIONS	
STATE TAXES COST OF OPERATING COLLECTED LIQUOR SOLD EXPENSES		OTHER INCOME & EXPENSE	PROFIT BEFORE DISTRIBUTION 2018	PROFIT PERCENT FY 2018	PROFIT BEFORE DISTRIBUTION FY 2017	FY 2018	FORECAST FOR FY 2019	
385,551	881,097	250,273	414	172,369	10.21%	137,673	172,369	179,700
254,628	617,784	193,747	18	59,055	5.25%	61,412	54,055	58,000
547,086	1,293,511	411,668	0	141,182	5.90%	174,811	141,182	58,300
								_
155,772	390,266	150,154	15	10,897	1.54%	31,786	5,414	0
898,565	2,101,052	707,679	8	202,010	5.17%	16,036	129,271	123,800
183,099	428,769	178,694	-17	22,627	2.78%	9,819	0	0
287,348	666,692	224,205	-7,639	72,815	5.78%	72,228	61,785	46,500
160,512	374,830	181,384	0	9,003	1.24%	6,648	1,223	0
55,127	132,890	54,274	-204	2,256	0.92%	5,300	0	0
292,605	705,014	213,500	22	81,936	6.34%	75,319	78,694	100,000
								_
422,731	975,177	337,407	125	109,739	5.95%	106,454	102,527	100,400
316,744	734,179	247,042	58	85,487	6.18%	81,608	45,470	61,720
572,307	1,329,854	432,500	0	172,668	6.89%	141,505	157,541	128,100
3,071,687	7,074,807	2,518,770	-68,084	662,601	4.95%	760,953	484,987	481,000
								_
528,477	1,210,662	369,039	22,658	213,289	9.28%	183,557	219,388	217,000
218,896	471,203	193,806	1,893	37,532	4.08%	39,816	35,725	8,500
317,535	785,412	284,775	83	18,784	1.34%	30,614	60,876	64,000
498,830	1,165,995	246,525	2,160	289,144	13.15%	290,420	270,532	230,396
120,033	286,826	111,541	383	14,567	2.74%	12,534	7,775	10,000
217,429	517,959	169,155	23	56,051	5.84%	37,768	20,105	13,000
485,111	1,144,604	386,359	244	126,699	5.91%	134,410	126,699	78,440
736,608	1,649,592	459,507	101,847	451,434	14.13%	342,846	333,291	278,000
420,860	966,817	360,031	0	102,287	5.53%	76,761	30,424	36,877
133,752	313,248	117,971	-3,431	20,797	3.53%	15,835	1,299	1,100

ABC BOARDS BY COUNTY (NUMBER OF STORES)	SALES			CTATE TAVEC			
	GROSS SALES	PERCENT CHANGE OVER FY 2017	FORECAST FOR FY 2019	STATE TAXES COLLECTED	COST OF LIQUOR SOLD	OPERATING EXPENSES	OTHER INCOME & EXPENSE
Walnut Cove (1)	987,449	8.00%	945,000	222,962	533,515	177,886	0
SURRY							
Dobson (1)	635,221	1.05%	618,700	143,188	338,605	132,101	113
Mount Airy (1)	2,362,407	1.41%	2,361,458	542,546	1,214,362	442,548	962
Pilot Mountain (1)	1,060,811	7.34%	1,040,000	237,600	558,132	191,976	-478
Yadkin Valley (1)	1,865,372	10.09%	1,850,000	423,399	991,977	260,898	-28,017
SWAIN							
Bryson City (1)	2,150,577	5.50%	2,247,353	495,947	1,129,397	322,332	127
TRANSYLVANIA							
Brevard (2)	3,722,325	7.67%	4,097,658	861,647	1,958,314	598,690	350
TYRRELL COUNTY (1)	460,594	-0.04%	465,000	111,696	245,107	84,641	-5,944
UNION							
Indian Trail (1)	4,279,711	6.82%	4,338,406	995,815	2,229,562	579,688	1,266
Monroe (1)	4,731,863	4.16%	4,800,000	1,102,241	2,444,417	678,416	1,671
Waxhaw (1)	3,248,649	14.36%	3,200,000	761,841	1,733,110	474,876	702
Wingate (1)	1,628,475	5.00%	1,500,000	366,653	862,533	266,112	0
VANCE COUNTY (1)	3,935,178	1.69%	3,695,000	894,011	2,109,223	672,070	33
WAKE COUNTY (24)	138,891,419	6.55%	137,471,000	33,006,048	70,990,914	12,734,318	222,557
WARREN COUNTY (2)	2,550,362	2.62%	2,555,000	584,691	1,334,408	421,249	-22,538
WASHINGTON COUNTY (1)	909,783	-0.13%	910,000	210,673	467,294	186,073	386
WATAUGA							
Blowing Rock (1)	1,795,909	7.28%	1,750,000	436,831	894,028	292,622	380
Boone (1)	6,511,972	1.68%	6,665,000	1,546,422	3,348,449	815,385	-2,554
WAYNE COUNTY (5)	9,031,220	2.50%	9,154,627	2,069,850	4,737,870	1,528,209	589
WILKES							
North Wilkesboro (1)	1,367,124	2.94%	1,530,145	310,226	719,120	336,897	0
Wilkesboro (2)	2,517,961	6.87%	2,825,000	575,712	1,334,135	575,500	0
WILSON COUNTY (6)	8,540,808	1.18%	8,194,500	1,954,468	4,477,030	1,441,472	8,280
YANCEY							
Burnsville (1)	1,158,787	3.03%	1,291,000	263,007	609,805	204,559	0
TOTALS	1,129,023,535	5.64%	1,149,735,523	265,098,444	581,905,863	153,503,877	673,865

	LOCAL PROFIT	LOCAL DISTRIBUTIONS		
PROFIT BEFORE DISTRIBUTION 2018	PROFIT PERCENT FY 2018	PROFIT BEFORE DISTRIBUTION FY 2017	FY 2018	FORECAST FOR FY 2019
53,086	5.38%	27,914	38,603	26,783
21,440	3.38%	24,268	17,792	9,041
163,913	6.94%	162,429	155,973	156,867
72,625	6.85%	75,270	5,018	41,600
161,081	8.64%	146,066	12,881	18,100
203,028	9.44%	184,233	209,000	169,950
304,024	8.17%	293,001	303,674	226,867
13,206	2.87%	19,702	0	1,075
475,912	11.12%	410,180	380,500	230,000
508,460	10.75%	449,515	560,908	464,600
279,524	8.60%	252,938	226,000	247,000
133,177	8.18%	102,815	64,834	50,929
259,907	6.60%	250,121	152,762	117,540
22,382,696	16.12%	21,224,674	17,305,692	12,255,000
187,476	7.35%	169,062	13,751	13,000
46,129	5.07%	31,321	64,980	4,000
172,808	9.62%	176,430	124,931	80,000
799,162	12.27%	808,344	604,981	621,930
695,880	7.71%	709,780	246,138	386,419
881	0.06%	13,545	0	14,000
32,614	1.30%	5,961	0	55,500
676,118	7.92%	550,900	424,673	418,000
81,416	7.03%	69,167	5,788	7,000
129,189,216	11.44%	119,658,156	102,207,208	87,104,116





26 SPIRITOUS LIQUOR REVENUE

#### **NORTH CAROLINA'S**







Our three-tier system is an effective

North Carolina has a three-tier system in place that requires the company wishing to sell products (tier (1)) to sell and ship only to wholesalers (tier (2)) who may sell only to retailers (tier (3)).

#### ABC BY THE NUMBERS

I N U U

More than \$1 Billion ABC Revenue

80M

\$80 Million distributed directly to city and county governments

\$25 Million collected from permitting fees, then distributed to the General Fund

\$323 Million in liquor revenues distributed to the General Fund

More than \$1 Million collected in fines, then sent to the school districts in which the ABC rule violation occurred

168 S BD BD Local ABC

₹ O

Boards that own/lease their own property and hire/manage their own staff

**ABC Stores** owned by local ABC Boards

58

NC Distilleries

**3K** 

Spirituous liquor products available in NC

255

NC Breweries

20K Beer products for sale in NC

221

NC Wineries

88K products for

sale in NC

19K

New beer and wine products approved for sale in FY18

UTREACH

North Carolinians reached by Talk it Out campaign advertising

5K

Alcohol Sellers/ Servers Trained 25

Statewide Partners in Underage Drinking Prevention

2

Awards for Excellence in the Talk it Out campaign

652

Pieces of earned media generated by the Initiative to Reduce Underage Drinking

6K

Investigations on Permitted Businesses

1487

Inspections on Permitted Businesses

1631

Written warnings issued by our Audit/ Investigation Division to permit holders

1360

Violations received and processed by our Legal Division

Approximately 100 cases heard each month at the Commission Meeting

**RMITS** ш

α.

GAL

ш

\_

18K

Renewed Permitted Retail Businesses (Restaurants, Convenience Stores, Clubs, etc.)

**New Permits** Issued in FY18

Types of Commercial Permits

Types of Retail Permits

Permanent Permits Maintained (in and out of state)



